INSTRUCTION MANUAL MODEL: RepTone 30



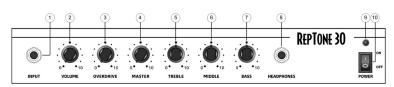
Johnson

RepTone Series Guitar Amplifier

INTRODUCTION

Thank you for choosing this Johnson amplifier. Please read this manual carefully and completely before operating your new amplifier.

PANEL FUNCTIONS





1 INPUT

Connect the cable from your instrument's output jack to this jack. Always use an undamaged, shielded instrument cable.

2 VOLUME

Used to adjust the input signal level and coordinate with MASTER control. To decrease the input signal level, the signal can be amplified without distortion, while increasing the input signal level may create interesting overdriven effects.

3 OVERDRIVE

Used to adjust the amount of distortion going to the input signal.

4 MASTER

Controls the volume level of the amplifier.

5 TREBLE BAND

Used to shape the amplifier's tone by adjusting the high-end frequencies.

6 MIDDLE BAND

Used to shape the amplifier's tone by adjusting the middle frequencies.

7 BASS BAND

Used to shape the amplifier's tone by adjusting the bass frequencies.

8 HEADPHONE

Used for private listening. Uses a 1/4" jack connector. (Speaker disengaged when headphone jack is in use.)

9 POWER ON/OFF INDICATOR

LED glows when the unit is turned on.

10 POWER SWITCH

This switch turns the unit ON and OFF.

$11\,$ line out

Used to send out the line level signal of amplifier to other audio equipment such as a mixing board, recorder, etc. Note: Line level signal includes EQ and other functions.

$12\,$ overdrive pedal-does not work

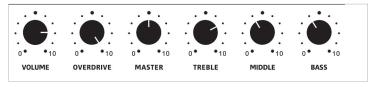
Used to control the strength of the distortion when (OVERDRIVE) is on. Used in conjunction with (GAIN) amd (VOLUME) to get the best sound performance possible.

SUGGESTED SETTINGS

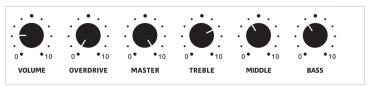
Clean



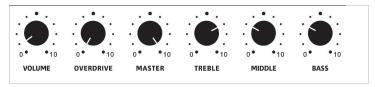
Rock



Blues



Jazz



TECHNICAL SPECIFICATIONS

POWER SUPPLY 110/115VAC/50Hz~60Hz

POWER OUTPUT: 30 watts RMS @ 8 ohms

LOAD IMPEDANCE: 8 ohms

INTERNAL SPEAKER SYSTEM: 10" diameter

EQ SECTION: 3-BAND EQUALIZER

Bass Control Range: Mid Control Range: Treble Control Range:

INPUT: 1/4" Mono Jack

LINE OUTPUT: 1/4" Mono Jack

OVERDRIVE PEDAL: 1/4" Mono Jack

DIMENSIONS: 15.9"(W) x 11.6"(H) x 17.9"(D)

WEIGHT (approx.): 23 lbs.

PRECAUTIONS

POWER SOURCES

This product should be operated only from the type of power source indicated on the marking label. If you are not sure of the type of power supply to your home, consult your product dealer or local power company.

INSERTION WARNING

Never place objects of any kind into this product as they may touch dangerous voltage points or short-out parts that could result in a fire or electric shock. Never spill liquid of any kind on the product.

SERVICING

Do not attempt to service this product yourself as opening or removing covers may expose you to dangerous voltage or other hazards. Refer all servicing to qualified service personnel.

HEAT

The product should be placed away from heat sources, such as radiators, heat registers, stoves, or other products that produce heat.

CLEANING

Unplug this product from the wall outlet before cleaning. Do not use liquid cleaners or aerosol cleaners. Use a damp cloth for cleaning.

SAFETY CHECK

Upon completion of any service or repairs to this product, ask the service technician to perform safety checks to determine that the product is in proper operating condition.

SAFETY PRECAUTIONS

WARNING

CAUTION: TO REDUCE THE RISK OF FIRE OR ELECTRIC SHOCK, DO NOT EXPOSE THIS AMPLIFIER TO RAIN OR MOISTURE. DANGEROUSLY HIGH VOLTAGE IS PRESENT INSIDE THE ENCLOSURE. DO NOT OPEN THE CABINET. REFER SERVICING TO QUALIFIED PERSONNEL ONLY.



This symbol warns the user of dangerous voltage levels localized within the enclosure.



This symbol advises the user to read all accompanying literature for safe operation of the unit.



WARRANTY INFORMATION

This amplifier is warranted, to the original Purchaser, to be free from defects in material and workmanship for a period of five (5) years from the original retail purchase. This warranty is valid in North America only.

The manufacturer shall, at its option, either repair or replace the defective product if the product is returned to the original place of purchase. If any product returned is not defective within this warranty, the manufacturer shall so advise the Purchaser and thereafter shall dispose of said product in accordance with the Purchaser's instructions and at the Purchaser's cost. This warranty is not transferable by the Purchaser.

The warranty shall not apply to wearable parts, these items include, but are not limited to, amplifier knobs, feet, and handles.

This warranty shall not apply if the product has been misused or damaged as a result of neglect, abuse, alteration, improper handling, unauthorized repair or modification, accident or causes external to the product, such as, but not limited to, excessive heat or humidity.

The manufacturer's sole and exclusive maximum liability for any claim by the Purchaser, shall not exceed the wholesale value of the product. In no event shall the manufacturer be liable for any indirect, incidental, collateral, exemplary, or consequential damages or losses arising out of the Purchaser's purchase of the product. The above limitations may not apply in some states.